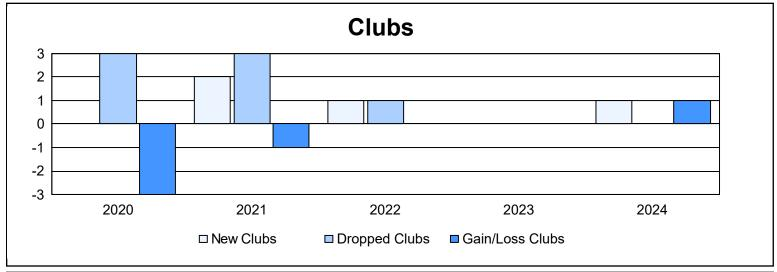
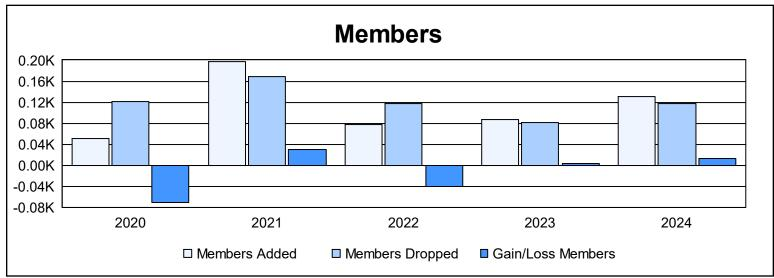
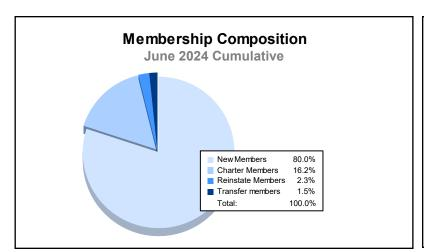
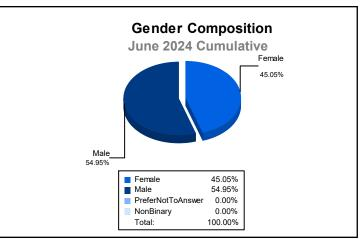
District O 5 As of June 2024 Cumulative

Year	New Clubs	Dropped Clubs	Gain/ Loss Clubs	New Members	Charter Members	Reinstate Members	Transfer Members	Total Member Added	Total Members Dropped	Gain/ Loss Members
2019-2020	0	3	-3	44	0	2	5	51	121	-70
2020-2021	2	3	-1	145	50	1	2	198	169	29
2021-2022	1	1	0	52	22	4	0	78	118	-40
2022-2023	0	0	0	80	1	0	5	86	82	4
2023-2024	1	0	1	104	21	3	2	130	117	13
Average	1	1	-1	85	19	2	3	109	121	-13









MBR0065 Page 2 of 2 9/11/2024 1:36:34PM